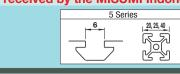
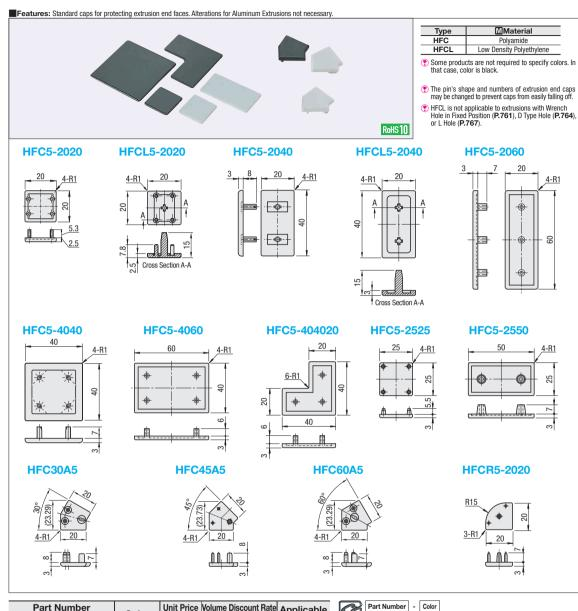
## **Extrusion End Caps**

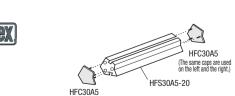
For 5 Series (Slot Width 6mm) Aluminum Extrusions





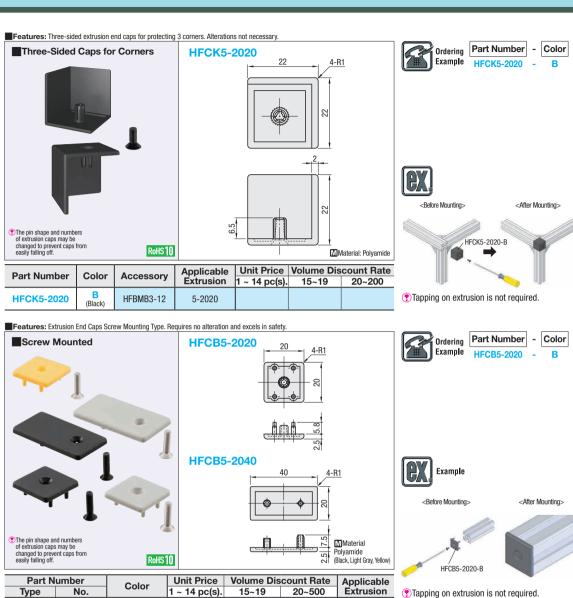
Part Number		Color	Unit Price Volume Discount Rate			Applicable	ĺ
Type	No.	Color	1 ~ 14 pc(s).		20~200	Extrusion	
HFC5	2020	B (Black) S (Light Gray)				5-2020	
	2040					5-2040	
	2060					5-2060	
	4040					5-4040	
	4060					5-4060	
	404020					5-404020	ď
	2525					5-2525	
	2550					5-2550	
HFCL5	2020					5-2020	
	2040					5-2040	
HFC30A5						30A5-20	
HFC45A5						45A5-20	
HFC60A5						60A5-20	
HFCR5-2020						5-2020	


2 -567



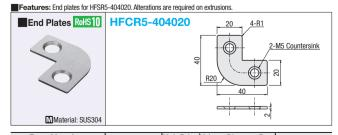
When using Aluminum Extrusion HFS5-2080, please use 2 pieces of HFC5-2040.







• Flat Head Screw is included. (Black: HFBMB3-12, Light Gray, Yellow: SHFBS3-12)



Part Number Type	Applicable Screw		Applicable Extrusion
HFCR5-404020	SHFBS5-6		HFSR5-404020

• For HFCR5-404020, alterations on the extrusion end section and applicable screws are required for mounting. (Screws are not included.)

Alterations Code Spec.		Hole Machining for End Plate Mounting			
		LTS	RTS	TSW	
		The diagram below shows the basic extrusion posit LTS: Machined on the Left End RTS: Machined on the Right Er TSW: Machined on Both Ends Ex. LTS			
Applicable Extrusion	Applicable Screw		9,4	l.	