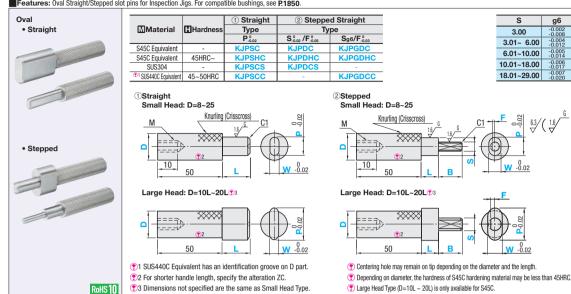
Slot Pins for Inspection Components Oval Straight

Slot Pins for Inspection Components

Square Straight

Features: Square Straight/Stepped slot pins for inspection jigs. For compatible bushings, see P.1851



Part Number				C	0.01mm Incremer	0.1mm Increment	1mm In			
①Straight	②Steppe	d Straight	D	Р	w	S	F(F≤S/2)	В		м
(P ⁰ _{-0.02})	(S ⁰ _{-0.02} /F ⁰ _{-0.05})	(Sg6/F.0.03)		F	vv	②Stepped Type only	②Stepped Type only	L	②Stepped Type only	
(0450)			8	4.00~ 6.00		3.00~ 5.00	0.3~ 2.5			M4
(S45C) KJPSC	(0.45.0)	(0.45.0)	10	4.00~ 8.00		3.00~ 7.00	0.3~ 3.5	Straight 5~30 ^{*1}		M5
KJF 30	(S45C)	(S45C) KJPGDC	12	4.00~10.00		3.00~ 9.00	0.5~ 4.5			M5 M5
(S45C Hardened)	NOT DO	NOP GDO	16	6.00~14.00		4.00~13.00	0.5~ 6.5			
KJPSHC	(S45C Hardened)	(S45C Hardened)	20	10.00~18.00	P>W>S	6.00~17.00	1.0~ 8.5		M5	
(SUS304)	KJPDHC	KJPGDHC	25	14.00~22.00	(W≥3.01)	8.00~21.00	2.0~10.5	Stepped	5~20	M5
KJPSCS	(0) (0,0,0,0,0)		10L	10.00~16.00		5.00~15.00	1.0~ 7.5	Straight		M5
(0110.4.40.0)	(SUS304)	(SUS440C)	12L	12.00~20.00		6.00~19.00	2.0~ 9.5	5~20		M5
(SUS440C) KJPSCC		NOT GOOD	16L	16.00~25.00		8.00~24.00	2.0~12.0			M5
101-300			20L	20.00~30.00		10.00~29.00	2.0~14.5	1		M5

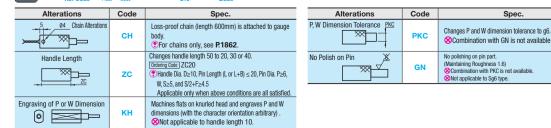
(9) When the S dimension tolerance is g6, D-Shaped section cannot be made very thin. (S \geq 5.00, F \geq 1.0; F \geq 1.5 when D=20) *1. L=21 ~ 30 is available only when the following conditions are all satisfied: Material: S45C Handle Dia. D≥10. Pin Dia.: P≥6. W≥5

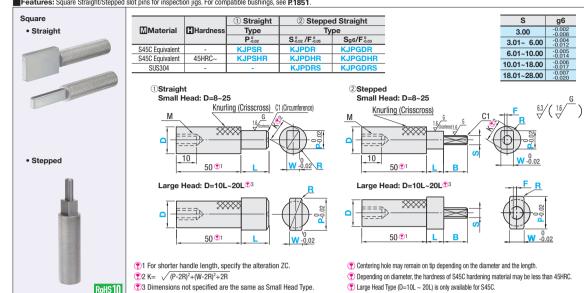
CH	Ordering	Part Number (TYPE, D)	-	P	-	w	-	s	-	F	-	L	-	В	l	
		Example	Part Number (TYPE, D) KJPDC16	-	P10.97	-	W8.47	-	\$6.00	-	F2.0	-	L5	-	B10	

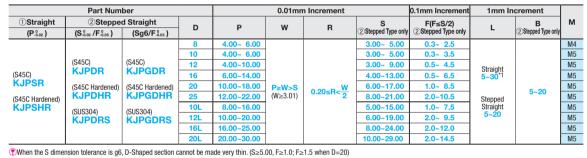


Spec.

Part Number - P - W - S - F - L - B - (CH, KH, ZC--etc.) W4.50 - S3.50 - F1.2 - L5 - B10 - CH W5.00 - S3.50 - F1.2 - L10 - B10 - ZC20







Tor Small Head: K<D-2; for Large Head: K<Pmax *1 L=21 ~ 30 is available only when the following conditions are all satisfied: Material: S45C, Handle Dia. D>10, Pin Dia.: P, W>5

Ordering Part Number (TYPE, D) - P - W - R - S - F - L - B R Example KJPDR16 W8.57 - R0.5 \$6.00 - F2.0 P10.97 L5

Straight Type Unit Price 2 Stepped Type Unit Price D L dimension 20 or Less L dimension 21 or More S.0.02 /F.0.05 Sg6/F.0.03 KJP 10 12 Small Head 16 20 Large Head 16L

Part Number - P - W - R - S - F - L - B - (CH, KH, ZC-etc.) \prod

KJPDR12 - P63 KJPSR16 - P13	10 - W7.50 - Hi 15 - W6.00 - R'	1.5 - \$6.00 - F1.5 - L5 - B10 - CH 1.0 - ZC30
Alterations	Code	Spec.
5 04 Chain Alterations	СН	Loss-proof chain (length 600mm) is attached to gauge body. Tor chains only, see P1862 .
Handle Length	ZC	Changes handle length 50 to 20, 30 or 40. [Cottering Gote] ZC20 The Handle Dia. D=10, Pin Length (L or L+B) \leq 20, Pin Dia. P, W or S \geq 5, and S/2+F \geq 4.5 Applicable only when above conditions are all satisfied.
Engraving of P or W Dimension	КН	Machines flats on knurled head and engraves P and W dimensions (with the character orientation arbitrary) . Solution Applicable to handle length 10.

Alterations	Code	Spec.			
P, W Dimension Tolerance PKC	PKC	Changes P and W dimension tolerance to g6. &Combination with GN is not available.			
No Polish on Pin	GN	No polishing on pin part. (Maintaining Roughness 1.6) &Combination with PKC is not available. ⫬ applicable to Sg6 type.			

Features: Oval Straight/Stepped slot pins for Inspection Jigs. For compatible bushings, see P.1850.